
# **Dosing and Process Pump**

The Non-Pulsation Magnetic Drive Gear Pump





### **The GATHER Products**



#### Gear Pump and Wankel Pump

GATHER magnetic drive gear pumps are designed for dosing as well as process pump operations.

They are complemented by the Wankel (rotary piston) pump ensuring excellent conveying and pressurizing performance. The distinctive mark of these hermetically sealed pumps is long service life and non-pulsation dosing, especially of non-lubricating liquid such as water, salt solutions and solvents but also of acid and caustic solutions.

### **Quick-Disconnect Couplings**

The safe, robust and quickly disconnectable hose-tube joining method for almost all liquid and gaseous media. With double or single shutoff function or unrestricted medium passage in sizes ranging between DN 4 and DN 125.

The original Hansen couplings and the flat-face, non-leakage couplings of GATHER's own DBG series are especially versatile.

#### **Filters and Valves**

For dosing performance enhancement and gear pump protection GATHER offers tailored accessories:

High-grade overflow valves and filters of stainless steel and Hastelloy as well as simple non-return valves.

| Contents                               |      |                                |       |                          |      |
|----------------------------------------|------|--------------------------------|-------|--------------------------|------|
|                                        | Page |                                | Page  |                          | Page |
| The Magnetic Drive<br>GATHER Gear Pump | 3    | Effortless Pump Head Replaceme | ent 5 | Drives and Speed Control | 8    |
|                                        |      | DRIP Industrial Dosing Pump    | 6     | Special Designs          | 9    |
| Magnetic Drive<br>Gear Pumps           | 4    | Pumping Characteristics        | 7     | Dosing Technology        | 10   |

### The Magnetic Drive GATHER Gear Pump

Magnetic drive gear pumps of GATHER Industrie are made of stainless steel, Hastelloy or Titanium and are highly versatile as dosing pumps, process pumps or for laboratory services. Distinctive mark of this hermetically sealed pump is long service life and non-pulsation dosing, especially of non-lubricating liquid such as water, salt solutions and solvents but also of acid and caustic solutions.

> As low-maintenance process pumps they can be optimally integrated into existing equipment whereas highly precise and reproducible pumping results are attained when they are used as dosing pumps.

Incorporating the magnet drive and innovative materials GATHER Industrie has steadily developed these pumps that were originally employed for laboratory uses into unsurpassed acid or caustic solution pumps for pilot plant service (Miniplant) and process technology applications.

Pressure vessel code requirements are of course satisfied as the ATEX regulations are applicable to hazardous areas.

### Available standard materials

- Stainless steel
- Hastelloy
- Titanium
- PTFE (Teflon<sup>®</sup>)
- PEEK (carbon fiber reinforced)
- Carbon (pure and impregnated)
- Nickel alloy (W88)
- Cobalt alloy (Ultimet®)

#### Advantages at a glance

- Long life and maintenance-free\*
- Non-pulsation pumping of non-lubricating liquid
- Hermetically sealed
- CIP capability (e. g. using water)
- Easily integrated into processes

\* aside from wear

#### NEW

- Plain bearings of PPP (Parmax<sup>®</sup>)
- Antifriction bearings of zirconium oxide

### **Magnetic Drive Gear Pumps**

### Non-Pulsation Pumping of Non-Lubricating Liquid Media



#### General

With its magnetic drive gear pump GATHER plays an important part in the pumping and dosing technology sector. This is of course based on highest manufacturing precision, a multitude of available material combinations as well as the non-pulsation pumping capability of the gear pump.

Variable-speed pump drives are available meeting all conceivable application demands.

### NEW

**Temperature range** from -200 °C to +450 °C

#### • Differential pressure up to 15 bar

- System pressure from vacuum to 325 bar
- CIP & SIP capability
- Viscosities from
  0.1 up to 2,000 mPa s
  (for specials up to 10,000 mPa s)







### Notes on Safety

Due to the gear pump's magnetic drive the entire pump can be of hermetically sealed design so that – selecting the appropriate type of material –

a maximum amount of safety is achieved in applications where hazardous media are to be handled. In case of overloads, the magnetic drive causes the pump to disconnect.

The drives meet VDE regulations and can be furnished with any desired explosionprotection type of enclosure.



### **Effortless Pump Head Replacement**

### **Pump Head Replacement**

Replacing the pump head for maintenance or replacement purposes is very easy:

- 1. Loosen the three screws on the pump carrier (bracket)
- 2. Turn the pump head
- 3. Pull off the pump head

To re-attach the pump head proceed in reverse order!





Loosen screws



Attention

Be careful with the strong samarium-cobalt magnets! Please observe our mounting instructions!

Turn pump head



Remove pump head

# **DRIP Industrial Dosing Pump**

### The Smallest of Product Series 1



### **Technical Data**

Flow rate Temperature range **Differential pressure**  $\Delta p = up$  to 6.0 bar Viskosity

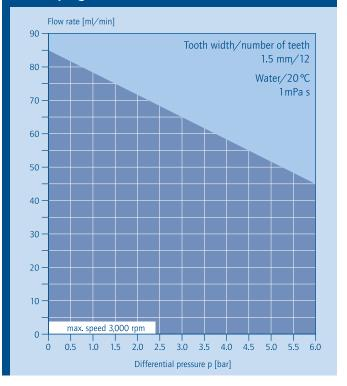
 $Q = 0.02 - 5.00 \, l/h$ = 0.33-83.33 ml/min  $T = -60 \text{ to } +300 \circ C$  $\eta = 0.3$  to 1,000 mPa s

### **Materials**

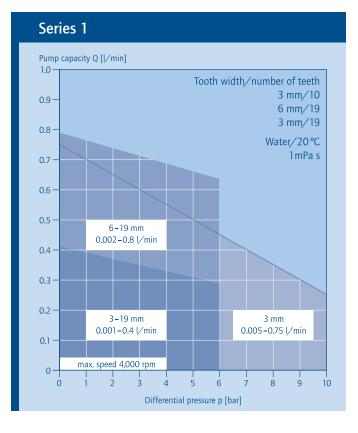
Pump body Stainless steel (1.4404, 1.4571) Hastelloy (2.4819/C-276) Titanium (3.7035/Grade 2)

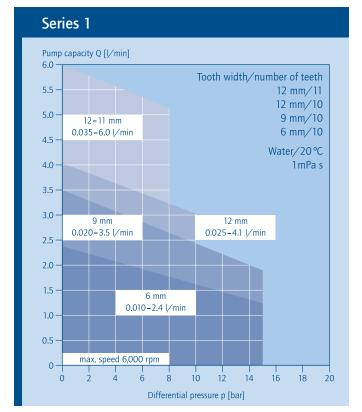
ATEX certificate can be obtained Pump head compatible with all drive units of series 1 with X-magnet system

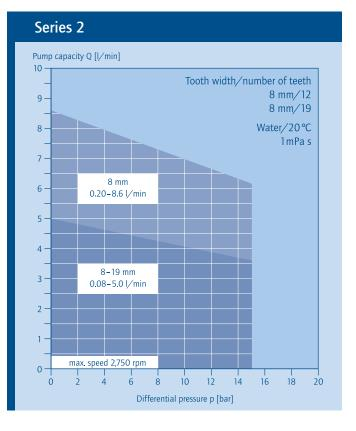
### **Pumping Characteristics**

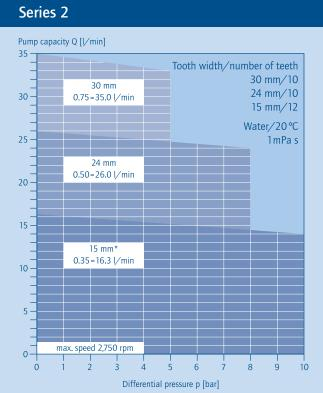



# **Pumping Characteristics**









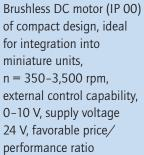


### **Drives and Speed Control**

### **Examples - Series 1**

Three-phase motor (IP 55, flame-proof enclosure) for hazardous areas, degree of protection EEx de IIC T4, controlled via frequency converter, n = 200-6,000 rpm, external control capability, 1 x 230 V, 50/60 Hz

Speed control for laboratory service, n = 200-5,000 rpm, 4-digit indication, external control capability (RS232 etc.)





Three-phase motor for ex-proof areas



Three-phase drive for hazardous areas



Three-phase servo motor for industrial and laboratory applications

### **Examples - Series 2**

Constant-speed threephase motor (IP 55, increased safety) for hazardous areas, degree of protection EEx e II T3, constant speed rates available on request, n = 2,750 rpm, n = 1,350 rpm, n = 900 rpm,  $3 \times 230/400$  V, 50 Hz

Three-phase motor (IP55) for industrial applications and laboratory service, controlled via built-on frequency converter, n = 10-3,000 rpm, external control capability, 1 x 230 V, 50 Hz

Aside from the above described drives, we offer mechanical positioning gears, helical geared motors, servomotors and other special-design motors tailored to individual pump application needs.

### Danger Classes

ATEX: zones 1, 2 and 22, Ex II 2G C (T1...T6) Temperature classes T1...T6 or 100 K below the glowing temperature of dust (zone 22).

I capability, voltage price/ tio

DC motor

8

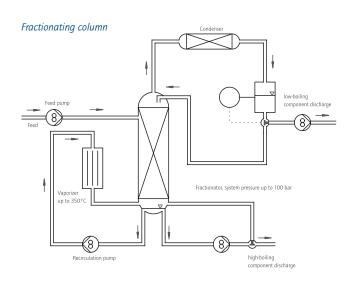
# **Special Designs**

### Application in High-Temperature or Sterile Areas (SIP)

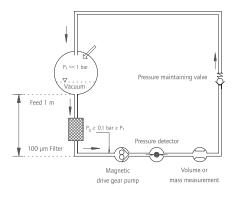
The design and materials used for this pump type in particular in the magnet pot and seals area enables the stainless steel pump to operate at system pressures of up to 300 bar and +300 °C. Heat transfer to the drive unit is inhibited through the use of special connecting elements. GATHER gear pumps can be cleaned in mounted condition, i. e. have CIP capability. Supplementing the unit by a steam bypass (see photo) enables the pump to be sterilized in built-in condition (SIP capability).



### **Recommended Application Examples**



#### Recirculation under vacuum





Heat-traced pump

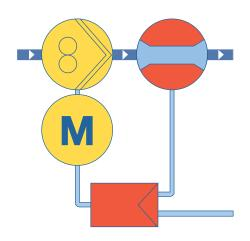
### Heat Tracing for Pump Head of Series 1 and 2

Via this heat tracing system, the heating medium is passed through the interior of the pump head and thus causes the head to be uniformly heated. The tracing system can be easily mounted onto the pump head.

#### Heat tracing system specification

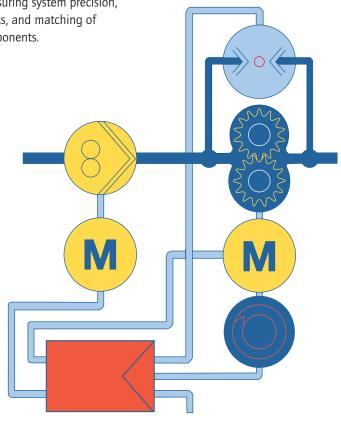
- *Heater connections G1/4*
- Body stainless steel 1.4571
- Heating shell pressure up to 20 bar
- Heating/cooling medium: Brine, steam, thermal oil etc.
- Heating temperature up to +400 °C

### **Dosing Technology**



### D410

To achieve maximum metering accuracy we recommend that the pump be operated in a control loop. The control variable acting on the metering gear pump may be the flow rate or, for example, a temperature, pressure, pH value or another process variable. The metering accuracy of the system is greatly influenced by the measuring system precision, overall system dynamics, and matching of individual system components. We supply complete control loops with functional guarantee to customer specifications.





### **Examples of Measuring Systems**

- Active gearwheel meter
- Coriolis
- Balance
- Magnetically inductive(MID)
- Gearwheel or oval wheel meter
- ph measurement
- Pressure measurement
- Temperature measurement

### Media from A to Z

Acetic acid Acetone Ammonia Benzine Caustic solution Caustic potash solution Cell cultures Chlorobenzene Chloroform Chromic acid Color jet ink Citric acid Diesel fuel Distilled water Ethanol Ethylbenzene Fatty acid Formaldehyde Formic acid

### Glue Hexane Hydrazine Hydrochloric acid Hydrogen carbons Hydrogen cyanide Hydrogen fluoride Hydrogen peroxide Iron (II, III) chloride solution Isocyanate Kerosine Solvents Methanol Methyl chloride Methylene chloride Mercury Nitric acid Nutrient solution Oleum

Paint material Paraffin Phosgene Phosphoric acid Propanol Protein solution Refrigerants Resins Saline solution Silicone oil Sodium sulfate Stearic acid Sulfuric acid Tetrahob (Concentrated yeast) Toluene Trichlorethylene Varnish Water, fully demineralized water Xylene



### Quality - Made in Germany

Professional expertise: Personal engineering consultation inhouse and in the field

#### **GATHER Industrie GmbH**

Lise-Meitner-Straße 4 D-42489 Wülfrath Phone: +49 2058 89381-0 www.gather-industrie.de

#### Pump Technology/Filters and Valves

Phone: +49 2058 89381-23 Fax: +49 2058 89381-50 pumpe@gather-industrie.de

### **Coupling Technology**

Phone: +49 2058 89381-23 Fax: +49 2058 89381-50 kupplung@gather-industrie.de



